

Project:	Catalog #:	Type:	
Prepared by:	Notes:	Date:	

E2VT

LED Vapor Tight Fixture Fixed CCT • 2-ft, 4-ft, & 8-ft options 10-yr Warranty





Highlights



Convenient LED tray cables provide fixture support during wiring



Surface-mounting clips (included)



Liquid-tight cord bushing Flexible metal conduit (included)



Suspension V-hook brackets (included)



adapter fitting (optional)

OVERVIEW

Energetic Lighting's E2VT series vapor tight fixture is suitable for use in a broad range of commercial applications. Utilizing today's latest innovative LED solutions and technologies while paired with world class manufacturing practices, the E2VT provides customers an affordable LED vapor tight fixture offering the perfect blend of design, performance, value and reliability

An attractive and high-performance product thanks to its radiused profile with 130+ LPW high efficacy LED diodes. The fully sealed housing can be installed in high humidity areas and in locations that receive direct water exposure. Both fixture body and diffuser are constructed of durable polymers for impact resistance. This versatile light can be used for general functional lighting, where its rugged construction and long LED lifetime will provide years of maintenance-free service. Installation is quick and simple with standard sized conduit openings at both ends, quick mounting clips, and hang bracket mounting options all included.

KEY FEATURES

- 2' and 4' configurations available for design flexibility
- All configurations are DLC 5.0 Premium listed
- 130+ LPW provides 40-60% in energy savings vs. fluorescent
- Polymer diffusing lens creates an extremely uniform visual aesthetic and provides targeted uniform illumination
- UL Listed wet location + IP65 rating
- Easy and tamper resistant installation
- Internal integrated occupancy sensor available
- Liquid-tight connector included / optional flexible metal conduit adapter available
- Available in 4000K & 5000K @ >80 CRI for design flexibility
- 120-277V drivers with 0-10v dimming standard
- 88% lumen maintenance @ 54,000 hours L88/54,000 (per IES TM21)
- Projected L70 @ 148,000 hours = maintenance free illumination (per IES TM21)

Load Information

Power Factor	0.9	
THD	10%	
Low Temp Start	-45°C	C (-49°F)
Max Temp	45°C	(113°F)
linit Wainht	2-ft	2.5 LBS
Unit Weight	4-ft	4.5 LBS

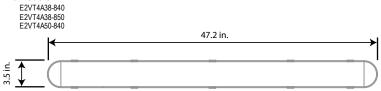
Lumen Maintenance

Ambient	TM-21 Lumen Maintenance	Theoretical L70			
Temperature	(54,000 hours)	(hours)			
25°C	>88%	148,000			

Dimensions



4-ft models:



Shipping Information

ltem	Weight	Box Qty.				
2-ft length	3.5 lbs	4 per				
4-ft length	5 lbs	4 per				



STOCK ORDERING INFORMATION

2-FT Housing Length

Catalog Logic	Order #	Lumens	Wattage	LPW	Color Temp	CRI	Voltage	Dimming	DLC	Pallet Qty
E2VT2A20-840	90010	2620 LM	20 W	131	4000K	82	120-277	0-10v	5.0 P	TBA
E2VT2A20-850	90011	2640 LM	20 W	132	5000K	82	120-277	0-10v	5.0 P	TBA

4-FT Housing Length

Catalog Logic	Order #	Lumens	Wattage	LPW	Color Temp	CRI	Voltage	Dimming	DLC	Pallet Qty
E2VT4A38-840	90012	5168 LM	38 W	136	4000K	82	120-277	0-10v	5.0 P	176
E2VT4A38-850	90013	5206 LM	38 W	137	5000K	82	120-277	0-10v	5.0 P	176

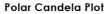
Options and Accessories

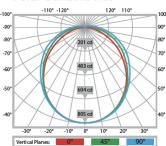
• • • • • • • • • • • • •					
Catalog Logic Order #		Description			
E1CAD-FMC	99024	Flexible metal conduit, twist on fitting			



PHOTOMETRIC DATA

Cat Logic:	E2VT2A20-840
Test Report:	E2VT2A20-840.ies
CCT:	4000K
Lamp Type:	LED
Lumens:	2564.9 LM
Input Watts:	19.24 W
Efficacy:	133 LM/W
Spacing Criteria:	[0°:1.24] [90°:1.28]





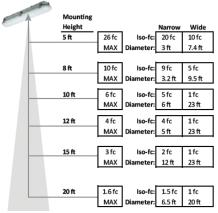
Zonal Lumen Summary

conai Lumen Summary								
Zone	Lumens	%Luminaire						
0-20	293.05	11.4						
0-30	619.57	24.2						
0-40	1010.96	39.4						
0-60	1794.84	70						
0-80	2319.02	90.4						
0-90	2441.5	95.2						
0-180	2564.9	100						

Coefficients of Utilization

Coefficie	ents	ot U	tilizo	ation														
Effective	Floor (Cavi	ty Re	flecto	ance 0	.20												
rc		80)%			70)%			50%			30%			10%		0%
rw	70	50	30	10	70	50	30	10	50	30	10	50	30	10	50	30	10	0
RCR																		
0	118	118	118	118	115	115	115	115	108	108	108	103	103	103	98	98	98	95
1	106	101	96	92	103	98	94	90	93	89	86	88	85	82	84	81	79	77
2	96	87	80	74	93	85	78	72	80	75	70	76	72	68	73	69	65	63
3	87	76	68	61	84	74	66	60	70	64	58	67	61	56	64	59	55	52
4	80	67	58	51	77	66	57	50	62	55	49	59	53	48	57	51	47	44
5	73	60	51	44	71	59	50	43	56	48	42	53	47	41	51	45	41	38
6	68	54	45	38	65	53	44	38	50	43	37	48	41	36	46	40	36	33
7	63	49	40	34	61	48	39	33	46	38	33	44	37	32	42	36	32	29
8	58	45	36	30	56	44	35	30	42	34	29	40	34	29	39	33	28	26
9	54	41	32	27	53	40	32	27	39	31	26	37	31	26	36	30	25	24
10	51	38	30	24	50	37	29	24	36	29	24	34	28	23	33	27	23	21

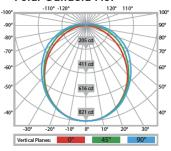
Isofootcandle Sampling



PHOTOMETRIC DATA

Cat Logic:	E2VT2A20-850
Applicable	E2VT2A20M-850
Models:	E2VT2A20E-850
Test Report:	E2VT2A20-850.ies
CCT:	5000K
Lamp Type:	LED
Lumens:	2637 LM
Input Watts:	19.38 W
Efficacy:	136 LM/W
Spacing Criteria:	[0°:1.24] [90°:1.28]

Polar Candela Plot



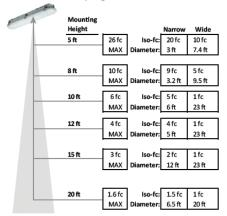
Zonal Lumen Summary

Zone	Lumens	%Luminaire		
0-20	298.73	11.3		
0-30	631.85	24		
0-40	1031.8	39.1		
0-60	1835.94	69.6		
0-80	2377.72	90.2		
0-90	2506	95		
0-180	2636.81	100		

Coefficients of Utilization

Effective	Floor (Cavi	ty Re	flecto	ance 0	.20												
rc		80)%			70)%			50%			30%			10%		0%
rw	70	50	30	10	70	50	30	10	50	30	10	50	30	10	50	30	10	0
RCR																		
0	118	118	118	118	115	115	115	115	108	108	108	103	103	103	97	97	97	95
1	106	101	96	91	103	98	93	89	93	89	86	88	85	82	83	81	79	76
2	96	87	80	73	93	85	78	72	80	75	70	76	71	67	72	68	65	63
3	87	76	67	60	84	74	66	60	70	63	58	67	61	56	64	59	55	52
4	80	67	58	51	77	65	57	50	62	55	49	59	53	48	57	51	47	44
5	73	60	51	44	71	58	50	43	56	48	42	53	46	41	51	45	40	38
6	67	54	45	38	65	53	44	38	50	43	37	48	41	36	46	40	35	33
7	63	49	40	33	60	48	39	33	46	38	33	44	37	32	42	36	31	29
8	58	44	36	30	56	43	35	30	42	34	29	40	33	29	39	33	28	26
9	54	41	32	27	53	40	32	27	38	31	26	37	30	26	36	30	25	23
10	51	38	30	24	49	37	29	24	35	28	24	34	28	23	33	27	23	21


Isofootcandle Sampling





PHOTOMETRIC DATA

Cat Logic:	E2VT4A38-840
Applicable	E2VT4A38M-840
Models:	E2VT4A38E-840
Test Report:	E2VT4A38-840.ies
CCT:	4000K
Lamp Type:	LED
Lumens:	5071 LM
Input Watts:	36.75 W
Efficacy:	138 LM/W
Spacing Criteria:	[0°:1.22] [90°:1.26]

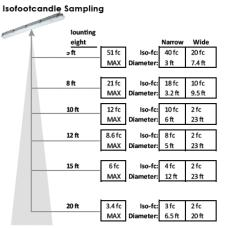


Zonal Lumen Summary

Zonai Lomen	Sommary	
Zone	Lumens	%Luminaire
0-20	606.92	12
0-30	1276.82	25.2
0-40	2068.23	40.8
0-60	3610.85	71.2
0-80	4609.95	90.9
0-90	4838.06	95.4
0-180	5070.9	100

Coefficients of Iltilization

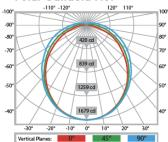
	Floor	~~	t. De	fleete		00												
Effective	FIOO		ту ке)%	enecid	unce u)%			50%			30%			10%		05
rc		0]/o			7	J/o			00%			30%			10/6		0%
rw	70	50	30	10	70	50	30	10	50	30	10	50	30	10	50	30	10	0
RCR																		
0	118	118	118	118	115	115	115	115	109	109	109	103	103	103	98	98	98	95
1	106	101	96	92	103	98	94	90	93	90	86	89	86	83	84	82	80	77
2	96	88	80	74	93	85	79	73	81	75	71	77	72	68	73	70	66	64
3	88	77	68	61	85	75	67	61	71	64	59	68	62	57	65	60	56	53
4	80	68	59	52	78	66	58	51	63	56	50	60	54	49	58	52	48	4
5	74	61	51	45	71	59	51	44	57	49	43	54	48	42	52	46	42	39
6	68	55	45	39	66	53	45	39	51	44	38	49	42	37	47	41	36	34
7	63	49	41	34	61	48	40	34	46	39	34	45	38	33	43	37	32	- 30
8	59	45	37	31	57	44	36	30	43	35	30	41	34	29	39	33	29	27
9	55	41	33	28	53	41	33	27	39	32	27	38	31	27	36	31	26	24
10	52	38	30	25	50	38	30	25	36	29	25	35	29	24	34	28	24	22



PHOTOMETRIC DATA

Cat Logic:	E2VT4A38-850
Applicable	E2VT4A38M-850
Models:	E2VT4A38E-850
Test Report:	E2VT4A38-850.ies
CCT:	5000K
Lamp Type:	LED
Lumens:	5083 LM
Input Watts:	36.77 W
Efficacy:	138 LM/W
Spacing Criteria:	[0°:1.22] [90°:1.28]

Polar Candela Plot



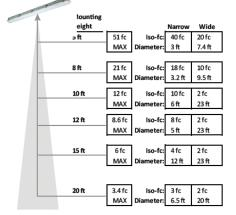
Zonal Lumen Summary

Zone	Lumens	%Luminaire
0-20	609.27	12
0-30	1282.33	25.2
0-40	2078.05	40.9
0-60	3628.12	71.4
0-80	4628.19	91.1
0-90	4853.62	95.5
0-180	5082.53	100

Coefficients of Utilization

rc	80%			70%							30%		10%					
rw	70	50	30	10	70	50	30	10	50	30	10	50	30	10	50	30	10	
RCR																		
0	118	118	118	118	115	115	115	115	109	109	109	103	103	103	98	98	98	
1	106	101	96	92	103	98	94	90	93	90	87	89	86	83	84	82	80	
2	96	88	80	74	93	85	79	73	81	76	71	77	72	68	73	70	66	
3	88	77	68	62	85	75	67	61	71	65	59	68	62	57	65	60	56	
4	80	68	59	52	78	66	58	51	63	56	50	60	54	49	58	52	48	
5	74	61	52	45	71	59	51	44	57	49	43	54	48	42	52	46	42	
6	68	55	46	39	66	53	45	39	51	44	38	49	42	37	47	41	37	
7	63	50	41	34	61	49	40	34	47	39	34	45	38	33	43	37	32	
8	59	45	37	31	57	44	36	30	43	35	30	41	34	30	39	34	29	
9	55	41	33	28	53	41	33	27	39	32	27	38	31	27	36	31	26	
10	52	38	30	25	50	38	30	25	36	29	25	35	29	24	34	28	24	

Isofootcandle Sampling



F2VT LED Vapor Tight Fixture 54,000 System Lifetime • 10-yr Warranty



NOTES:



NOTES: