

Project:		Catalog#:	Type:	
Prepared By:	١	Notes:	Date:	

E2BPL

Back-lit Flat Panel • 174,000 System Lifetime • 10 Year Limited Warranty

















Overview

Energetic Lighting's E2BPL series is suitable for use in a broad range of commercial applications. Utilizing today's latest innovative LED solutions and technologies paired with world class manufacturing practices, the E2BPL provides customers an affordable LED backlit panel offering with the perfect blend of design, performance, value and reliability. An extremely versatile product thanks to its low-profile design that is as shallow as many other higher priced edge-lit panels available today. As a result the E2BPL is well suited for installations with shallow plenum access. With our integral ezCCT field-selectable CCT along with flexibility ezWATT field-selectable wattage, these panels extend use to a broad range of commercial and industrial applications. The E2BPL is a great choice for renovation opportunities replacing existing fluorescent luminaires or for new construction projects that require code compliant energy saving LED solutions. Ideally suited for office spaces, schools, retail, hospitality and healthcare applications, the E2BPL provides high quality illumination with optimal energy savings.

Features

- ezCCT field-selectable CCT 3500K, 4000K & 5000K @ >80 CRI
- ezWATT field-selectable Wattage 3 steps, varied by models. (see stock ordering information)
- 2x4, 2x2, and 1x4 configurations available for design flexibility.
- Acrylic over-optics with polymer diffusing lens creates an extremely uniform visual aesthetic and provides target uniform illumination.
- 125+ LPW provides 40-60% in energy savings vs. fluorescent
- Die-formed steel housing won't flex during installation.
- 88% lumen maintenance @ 60,000 hours L88/60,000 (per
- Projected L70 @ 174,000 hours = maintenance free illumination (per IES TM21)

Applications

- Indoor, Industrial, and Commercial
- Office, Healthcare, and Educational
- · Hospitality and Grocery
- Retail, and Hallways

Highlights



Field-selectable CCT and wattage control provides flexibility to installation and stocking



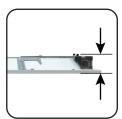
Clean and modern design with easy suspension installation.



Extruded aluminum lens frame with visually seamless corners



Various knock-out available for ease of installation and wiring configuration needs



Ultra-thin profile at only 1.5 inches saves weight packaging, storage, & challenging plenum clearance scenarios



Integrated fold-out seismic hooks with suspension cable mounting hole

Accessories



FPSUSP 1X4 | 2X2 | 2X4 Cable Suspension Kit



Surface Mounting Kit



Load Information

Input Voltage	120-347Vac			
Power Factor	>0.9			
THD	<20%			
Low Temp Start	-25°C (-13°F)			
Max Temp	45 °C (113°F)			
Unit Weight	1x4 6 lbs			
	2x2 TBA lb:			
	2x4 11 lbs			
-				

Shipping Information

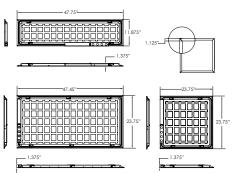
Item	Weight	Box Qty.	
1x4	15.5 lbs	2 per case	
2x2	TBA lbs	2 per case	
2x4	27 lbs	2 per case	

Lumen Maintenance

Ambient Temperature	TM-21 Lumen Maintenance (50,000 hours)	Theoretical L70 (hours)		
25°C	>88%	174,000		
25°C	>88%	174,000		
25°C	>88%	174,000		

Dimensions

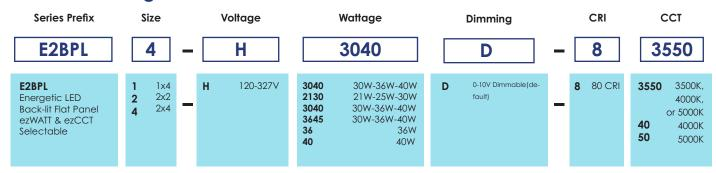
E2BPL1-H2130D-83550 | E2BPL2-H2130D-83550 | E2BPL4-H3645D-83550



Specific Lumen Output					
		Color Temperature Settin			
Profile	Wattage Setting	3500K	4000K	5000K	
	36W	4500	4700	4650	
2×4	40W	5000 5200	5150		
	45W	5625	5900	5850	
	21W	2625	2700	2650	
2x2	25W	3125	3200	3150	
	30W	3750	3800	3780	
	21W	2625	2600	2650	
1x4	25W	3125	3200	3150	
	30W	3750	3850	3800	



Model Ordering Number



Ordering	Examp	les:

1. For E2BPL 2x4 36-40-45W ezWATT & CCT Selectable 120-347V	Model#: E2BPL4-H3645D-83050	
2. For E2BPL 2x4 36-40-45W ezWATT & CCT Selectable 120-347V + Cable Suspension Kit 2x4 +Surface Mour	nting Kit 2x4	Model#: E2BPL4-H3645D-83050
	Cable Suspension Kit	FPSUSP
	Surface Mounting Kit for 2x4	FPSIIPF24

STOCK ORDER INFORMATION

1x4 | 2x2 | 2x4 Profile Housing 120-347V & 120-277V

Model Number	Order #	Lumens	Wattage	LPW	Color Temp	CRI	Voltage	Dimming	DLC	Pallet Qty
E2BPL1-H2130D-83550	65280	2625LM/3125LM	21W-25W-30W	125		84	120-347V	0-10V	DLC-5.1P	TBA
		/3750LM CCT	Selectable							
E2BPL2-H2130D-83550	65281	2625LM/3125LM	21W-25W-30W	125		84	120-347V	0-10V	DLC-5.1P	30
		/3750LM CCT	Selectable		3500K,4000K,&					
E2BPL4-H3645D-83550	65279	4500LM/5000LM	36W-40W-45W	125	5000K CCT	84	120-347V	0-10V	DLC-5.1P	TBA
		/5625LM CCT	Selectable							
E2BPL4-3040D-83550	65297	3750LM/4375LM	30W-35W-40W	125		80	120-277V	0-10V	DLC-5.1S	TBA
		/5000LM CCT	Selectable							
E2BPL4-H36D-840	65299	4500LM	36W	125	4000K	84	120-347V	0-10V	DLC-5.1P	TBA
E2BPL4-H36D-850	65300	4500LM	36W	125	5000K	84	120-347V	0-10V	DLC-5.1P	TBA
E2BPL4-H40D-840	65301	5000LM	40W	125	4000K	84	120-347V	0-10V	DLC-5.1P	TBA
E2BPL4-H40D-850	65302	5000LM	40W	125	5000K	84	120-347V	0-10V	DLC-5.1P	TBA

Optional Accessories

	•				
Model Number	Order #	Description			
FPSUSP	65153 Cable Suspension Kit				
E1RFK-14	99030	1x4 Recessed Flange Kit			
E1RFK-22	99031	2x2 Recessed Flange Kit			
E1RFK-24	99032	2x4 Recessed Flange Kit			
EPSURF14	99030	1x4 Flat panel surface mount			
EPSURF22	99031	2x2 Flat panel surface mount			
EPSURF24	99032	2x4 Flat panel surface mount			

Accessories

PHOTOMETRIC DATA

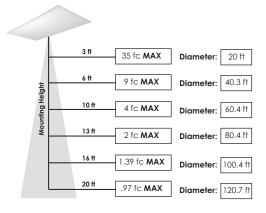
E2BPL2-H2130D-83550 Model: Test Report

E2BPL2-H21390D-83550.ies

CCT: LED Lamp Type: Lumens: 4400 LM 40 W Input Watts 110 LM/W Efficacy:

Lumen Intensity Graph:

E2BPL2-H2130D-83550



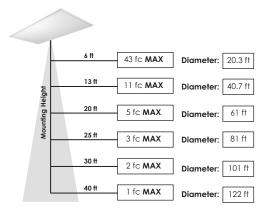
E2BPL4-H3645D-83550 Model:

Test Report E2BPL4-H3645D-83550.ies

CCT: 5000 Lamp Type: LED Lumens: 4950 LM Input Watts 45 W 110 LM/W Efficacy:

Lumen Intensity Graph:


E2BPL4-H3645D-83550





Accessories Dimesions

FPSUSP Cable Suspension Kit



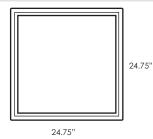
FPSURF Surface Mount Kit 1x4 | 2x2 | 2x4

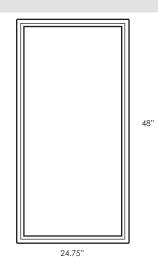
11.87"

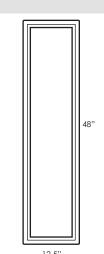
47.45"

23.75" 47.45"

E1RFK Recessed Flanged Kit 1x4 | 2x2 | 2x4







Pg. 6





NOTES:	